NGA-PRO

Stainless steel pumps with open impeller

Clean water
Agricultural use
Industrial use



PERFORMANCE RANGE

- Flow rate up to **350 l/min** (21 m³/h)
- Head up to 20 m

APPLICATION LIMITS

- Manometric suction lift up to **7 m**
- Liquid temperature between -10 °C and +90 °C
- Ambient temperature between -10 °C and +40 °C
- Max. working pressure 6 bar
- Passage of suspended solids up to Ø 10 mm
- Continuous service **S1**

CONSTRUCTION AND SAFETY STANDARDS

EN 60335-1 IEC 60335-1 CEI 61-150 EN 60034-1 IEC 60034-1 CEI 2-3



EU REGULATION N. 547/2012

CERTIFICATIONS

Company with management system certified DNV ISO 9001: QUALITY ISO 14001: ENVIRONMENT AND SAFETY



INSTALLATION AND USE

Suitable for use with liquids that are not chemically aggressive towards the materials from which the pump is made.

The open impeller design allows **liquids containing relatively high levels of impurities** to be pumped without the risk of the impeller clogging. All of the components in contact with the pumped liquid are constructed in **stainless steel AISI 316**. Because of this characteristic the **NGA-PRO** series of pumps are particularly suitable for use in plants for washing fruit, vegetables, fish and shellfish, in industrial washing plants and for the circulation of cooling liquids. The pump should be installed in an enclosed environment or sheltered from inclement weather.

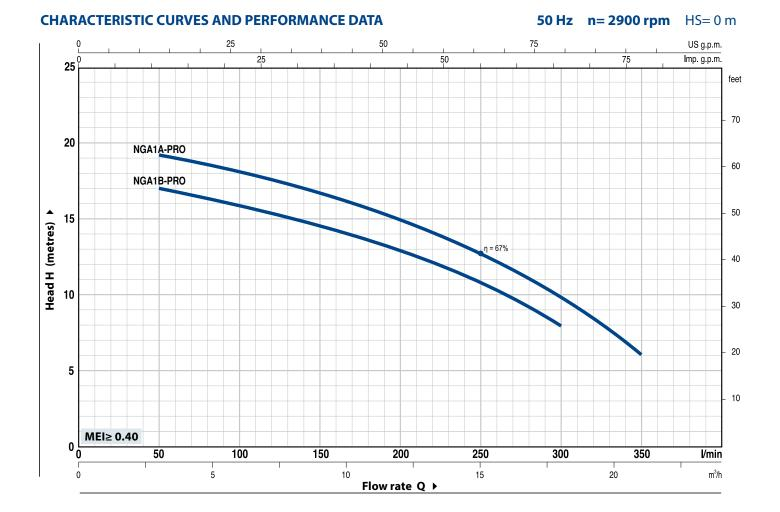
PATENTS - TRADE MARKS - MODELS

Registered EU Design n. 002098434

OPTIONS AVAILABLE ON REQUEST

- Special mechanical seal
- Other voltages or 60 Hz frequency





MODEL		POWER (P2)		m³/h	0	3	6	9	12	15	18	21
Single-phase	Three-phase	kW	HP	l/min	0	50	100	150	200	250	300	350
NGAm 1B - PRO	NGA 1B - PRO	0.55	0.75	H metres	18	17	16	14.5	13	10.5	8	
NGAm 1A - PRO	NGA 1A - PRO	0.75	1		20	19.5	18	16.5	15	12.5	10	6

 $\mathbf{Q} = Flow rate \quad \mathbf{H} = Total manometric head \quad \mathbf{HS} = Suction height$

Tolerance of characteristic curves in compliance with EN ISO 9906 Grade 3B.

NGA-PRO

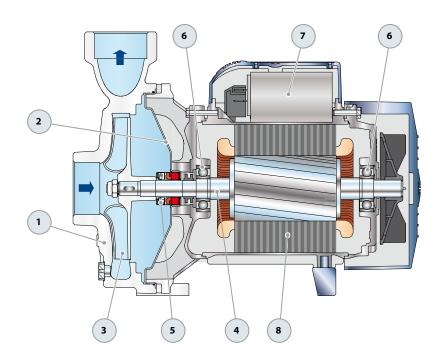
POS. COMPONENT CONSTRUCTION CHARACTERISTICS

1	PUMP BODY	Stainless steel AISI 3	Stainless steel AISI 316 complete with threaded ports in compliance with ISO 228/1								
2	BODY BACKPLATE	Stainless steel AISI 37	Stainless steel AISI 316								
3	IMPELLER	Open impeller in sta	inless steel 316								
4	MOTOR SHAFT	Stainless steel AISI 37	16								
5	MECHANICAL SEAL	Seal ^{Model} AR-14S	Shaft Diameter Ø 14 mm	Stationary ring Ceramic	Materials Rotational ring Graphite	Elastomer Viton					
6	BEARINGS	6203 ZZ / 6203 ZZ									
7	CAPACITOR	Pump ^{Single-phase} NGAm 1B - PRO NGAm 1A - PRO	Capacitance (230 V or 240 V) 16 μF - 450 VL 20 μF - 450 VL		- 300 VL - 300 VL						

8 ELECTRIC MOTOR NGAm - PRO: single-phase 230 V - 50 Hz with thermal overload protector incorporated into the winding. NGA - PRO: three-phase 230/400 V - 50 Hz.

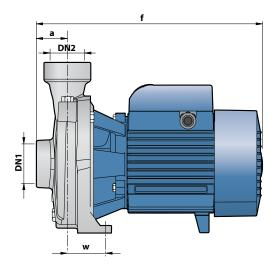
➡ The three-phase pumps are fitted with high performance motors in class IE2 (IEC 60034-30)

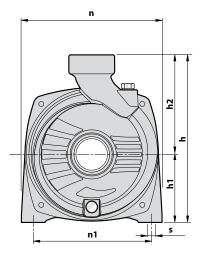
- Insulation: class F
- Protection: IP X4





DIMENSIONS AND WEIGHT





MODEL PORTS			DIMENSIONS mm							kg				
Single-phase	Three-phase	DN1	DN2	а	f	h	h1	h2	n	n1	w	s	1~	3~
NGAm 1B - PRO	NGA 1B - PRO		″ 1½″	41	297	227	92	135	190	160	50	10	12.6	12.6
NGAm 1A - PRO	NGA 1A - PRO	11⁄2″											12.7	12.6

ABSORPTION

MODEL	VOLTAGE						
Single-phase	230 V	240 V	110 V				
NGAm 1B - PRO	5.6 A	5.3 A	11.2 A				
NGAm 1A - PRO	6.2 A	6.0 A	12.0 A				

MODEL	VOLTAGE							
Three-phase	230 V	400 V	690 V	240 V	415 V	720 V		
NGA 1B - PRO	3.3 A	1.9 A	1.1 A	3.2 A	1.8 A	1.1 A		
NGA 1A - PRO	3.7 A	2.1 A	1.2 A	3.6 A	2.0 A	1.1 A		